
Plastex Grid

Installation instructions



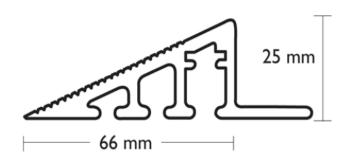
Open or solid tiles

1) Plastex Grid is an interlocking tile, so simply slot the connection tag in the groove.







2) If you use the aluminum ramp, screw the ramp down to the floor with the screws provided:



3) When the aluminum ramp meets the side of the tile, the extra tag can be removed by simply cutting it.





Note: the pictures shown in this guide are for illustrative purposes only.